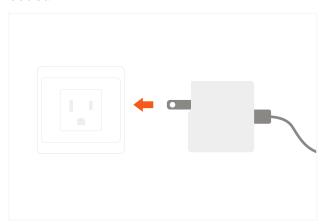
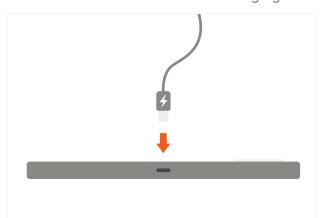
TRIO WIRELESS CHARGING PAD

1 Plug the included 24W power adapter into a wall outlet.



2 Connect the included cable to the USB-C port located on the backside of the Charging Pad.



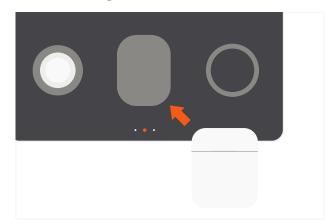
3 Place Apple Watch onto the magnetic charging module (2.5W). Supports Nightstand mode.

Left LED light will illuminate



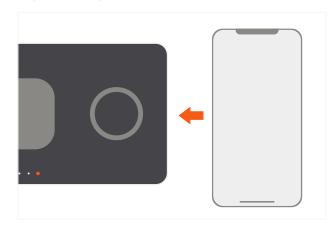
4 Place AirPods Pro/2 onto the middle charging groove (5W).

Middle LED light will illuminate



5 Place iPhone or Qi-enabled smartphone face up onto the charger (7.5W).

Right LED light will illuminate



6 To switch to an EU/UK adapter, fold up the US plug and slide over the appropriate adapter.

